



Page 1 of 5

T C Matthew

EXAMPLES OF WORK PRACTICAL TRAINING 2004 - 2005

Leigh Primary Care Centre

Leigh-on-Sea, Essex

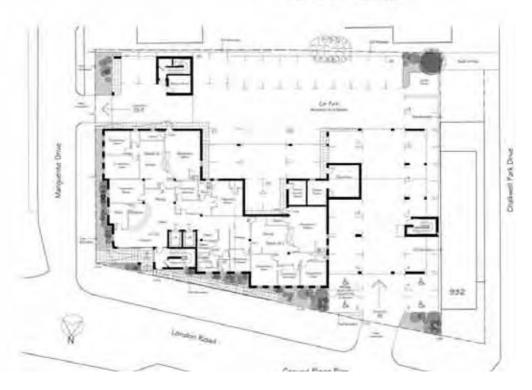
© E+M Design Partnership

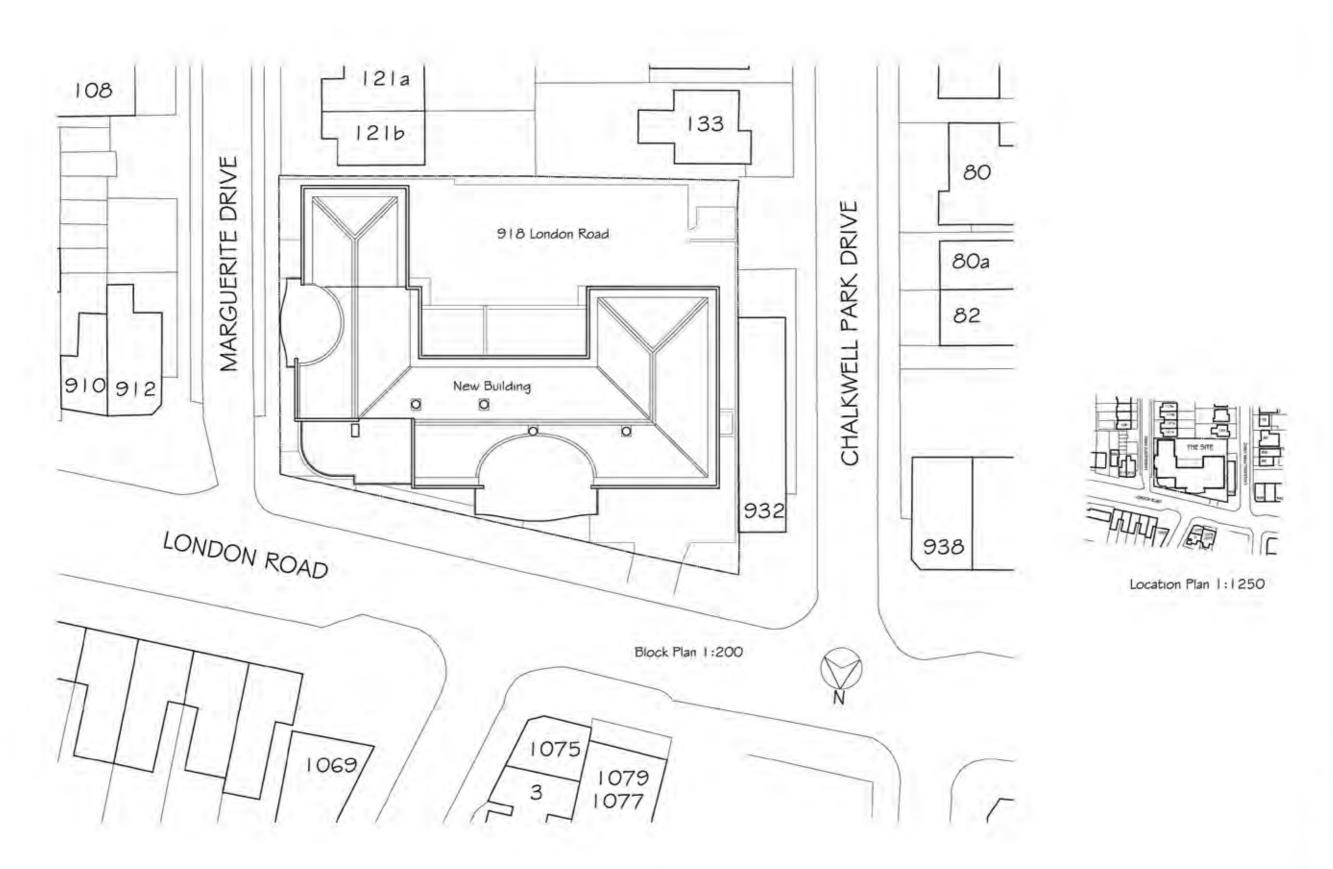


Second Floor Plan



First Floor Flatt - Fall NAI Sweet



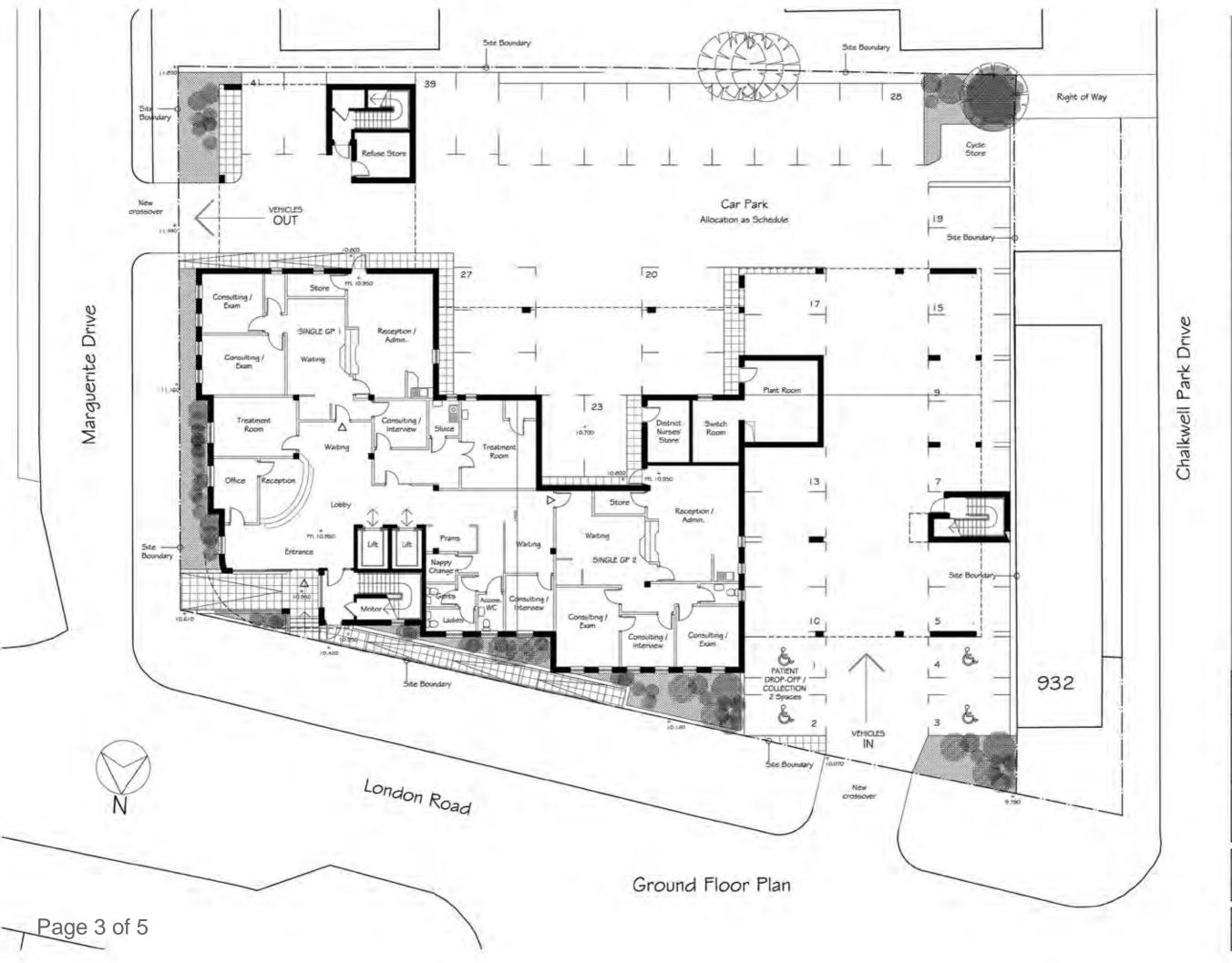


Check All Dimensions on Site Before Any Work is Put in Hand This Drawing is The Copyright of the Architects Cottis House Ltd. LEIGH PRIMARY CARE CENTRE 9 | 8 London Road Leigh-on-Sea Essex Location Plan # Block Plan

Do Not Scole

e + m design partnership Charlered Architects & Ponning Consultants 30/26 The Square, West Street. Rochford, Essex SSA NAJ Feb. (01702) 549988 Feb. (01702) 549988

Scale	11/250	Dote	Feb	2005
Dry No	1930/11			Raiv



Do Not Scole Check All Dimensions on Site Before Any Work is Put in Hand-This Drawing is The Copyright of the Architects Total 4 | Parking Spaces Dedicated to following groups: 11 Spaces Patient's Parking 2 Spaces Patient Drop Off / Collection 6 Spaces General Stall 4 Spaces Mental Health 3 Spaces Health Visitor Space Dentist Rev. B. Fish. O5 Minor amendment for Town Planning. Rev. A. Felv. 05 Comprehensive mon-imendment to suit external envelope. Cottis House Ltd. LEIGH PRIMARY CARE CENTRE

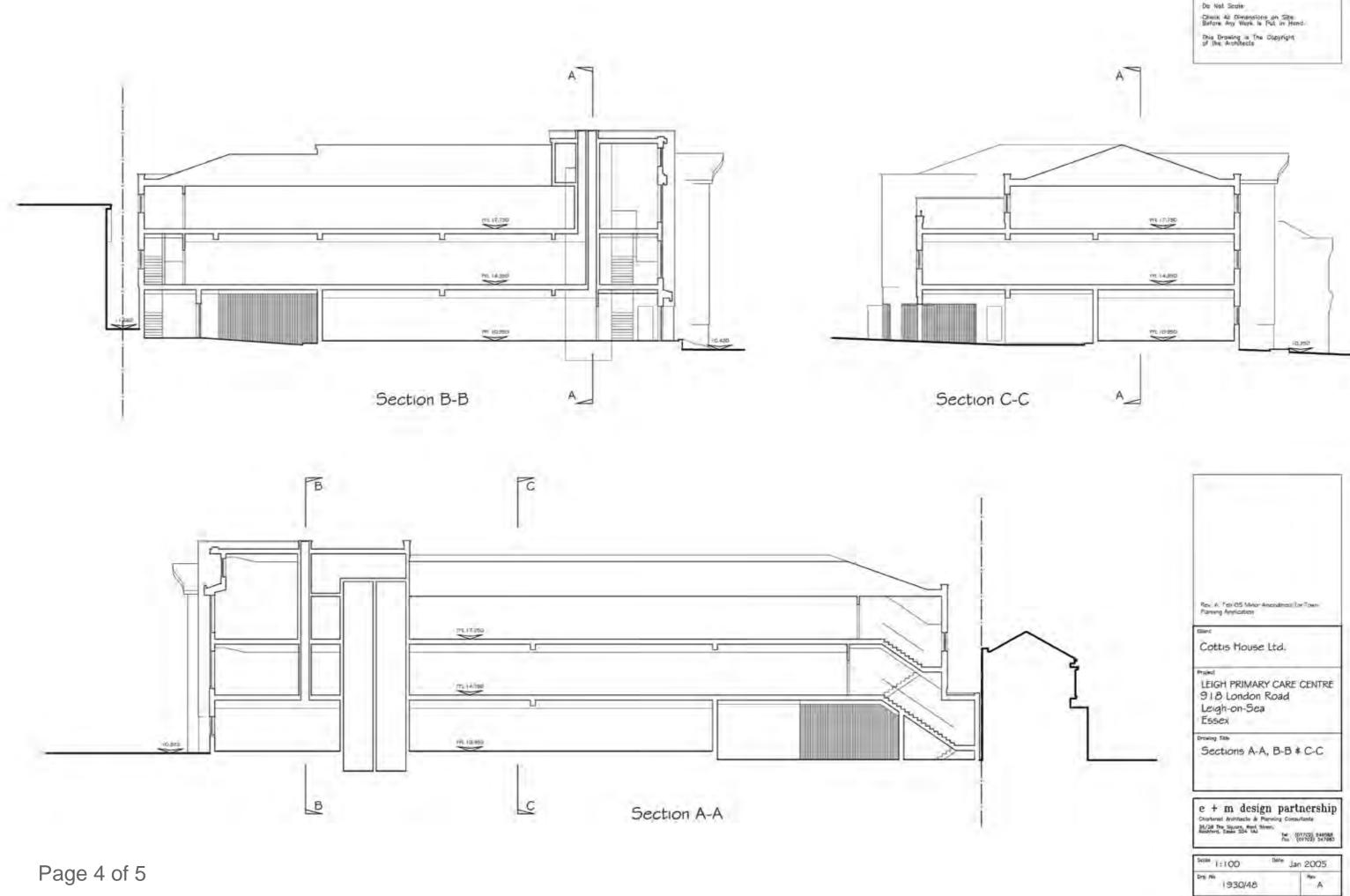
LEIGH PRIMARY CARE CENTRE 918 London Road Leigh-on-Sea Essex

Drawing Title

Ground Floor Plan

e + m design partnership Chortered Architecta & Pronning Consultants 38/28 The Square, West Street. Rochford, Essex 324 IAJ Fair (01/201) 54/283

Scole	1:100	Dec 2004
Dry No	1930/40	Rev PA

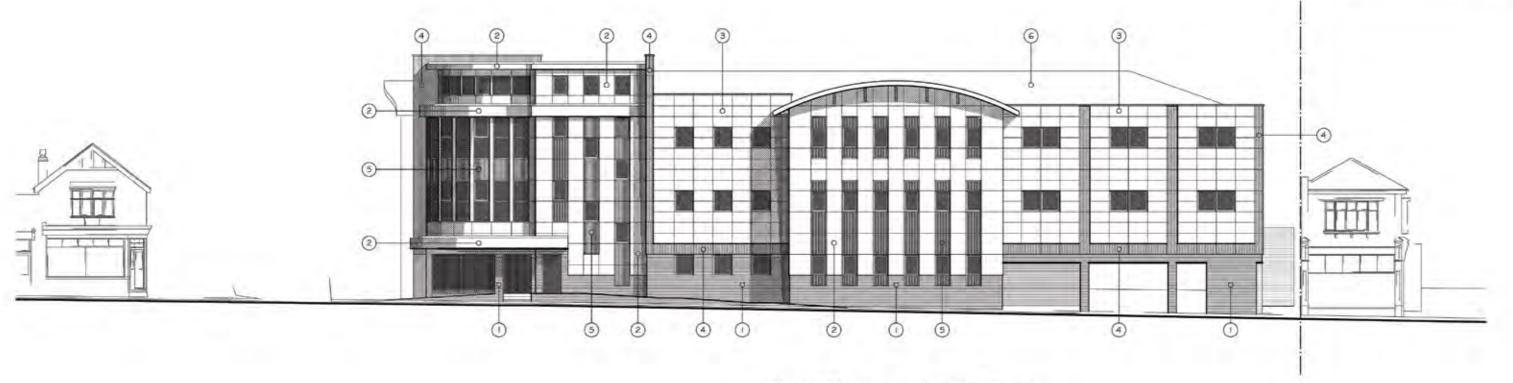


Page 4 of 5

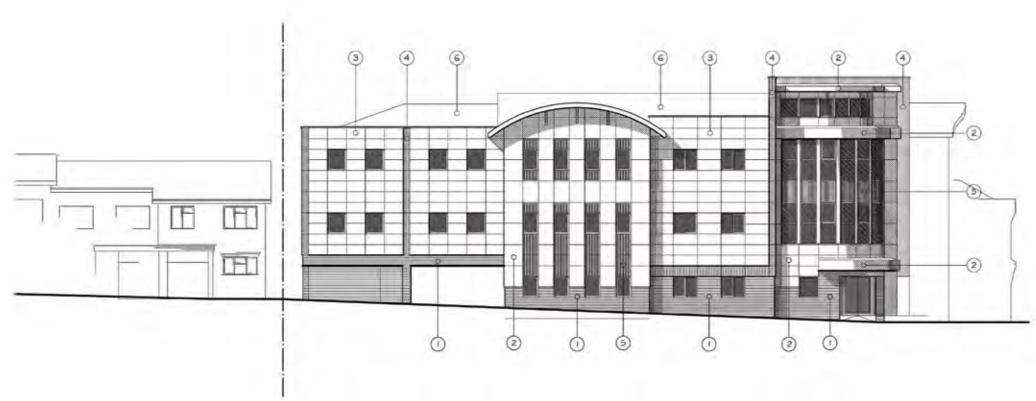
Do Not Scale.

Check All Dimensions on Site Before Any Work is Put in Hund.

This Drawing at The Copyright of the Architects.



North Elevation - London Road



East Elevation - Marguerite Drive

External Materials

Windows, Doors and Frames Aluminium/ Silvery White Colour

- Staffordshire Blue or similar
 Engineering Brickwork in Dark Grey
 Mortar with Ironed Joint
- Aluminum / Silvery White Coloured Cladding
- Off-White / Very Light Grey
 Coloured Cladding
- 4. Dark Slate Blue Coloured Cladding
- Opaque Dark Lookalike' Glazed Panels
- 6. Light Slate Grey Coloured Metal Clad Roof

Rev. B. Feb OS Minor Americanes for Town Planting Application Rev. A. Feb OS Minor Amendment

Section 1

Cottis House Ltd.

Project

LEIGH PRIMARY CARE CENTRE 918 London Road Leigh-on-Sea Essex

Drawing Title

Elevations North & East

e + m design partnership Chortered Architects & Ploneing Consultants 26/26 The Square, West Street. Rochford, Issue SS4 TAI Fig. (01702) 547983

Fex 1 (01702) 54798

1:100	Jan 2005
Drg No 1930/46	Rev B